

SPRING CONFERENCE 2024

Championing Success for Every Child—*Together*

Friday, April 19, 2024, Columbus, Ohio



140 SCHOOL DISTRICTS, I GOAL:

ENHANCING STUDENT SUCCESS BY UNVEILING OHIO'S SPECIAL EDUCATION FAMILY SURVEY DATA







PURPOSE



- Part of IDEA Requirement: Report to USDOE on Indicator 8- also part of public profile data
- Indicator 8: Percent of parents with a child receiving special education services report that schools facilitated parent involvement as a means of improving services and results for children with disabilities.
- Provide valuable data to local districts/community schools- perceptions of families regarding communication, school climate, and partnership with school, and graduation requirements





DATA COLLECTION

- Emails were sent to superintendents, all Special Education Directors, and other points of contact.
- Email included an invitation to families to participate in the survey (translated versions available).
- Districts/Community Schools disseminated the invitation throughout the collection period.
- Dissemination methods included websites, social media, emails, paper invitations, recorded messages, Google Docs, etc.
- Included a video from a culture broker to encourage Black families, to address underrepresentation, to participate in the survey.



RESULTS

Cohort 4 Spring 2023 Data collection period March 7 through May 8, 2023.







NUMBER OF RESPONSES BY COHORT

	Cohort I	Cohort 2	Cohort 3	Cohort 4
# participating Districts/Community Schools	155	155	156	140
# responses included	7,302	7,743	7,190	5,370







DEMOGRAPHICS

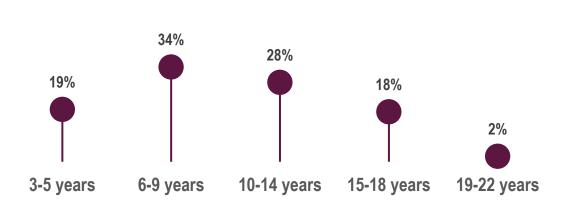
Cohort 4 Spring 2023

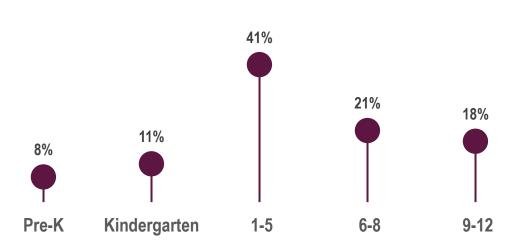






DEMOGRAPHICS: AGE AND GRADE n= 5,408





Grade



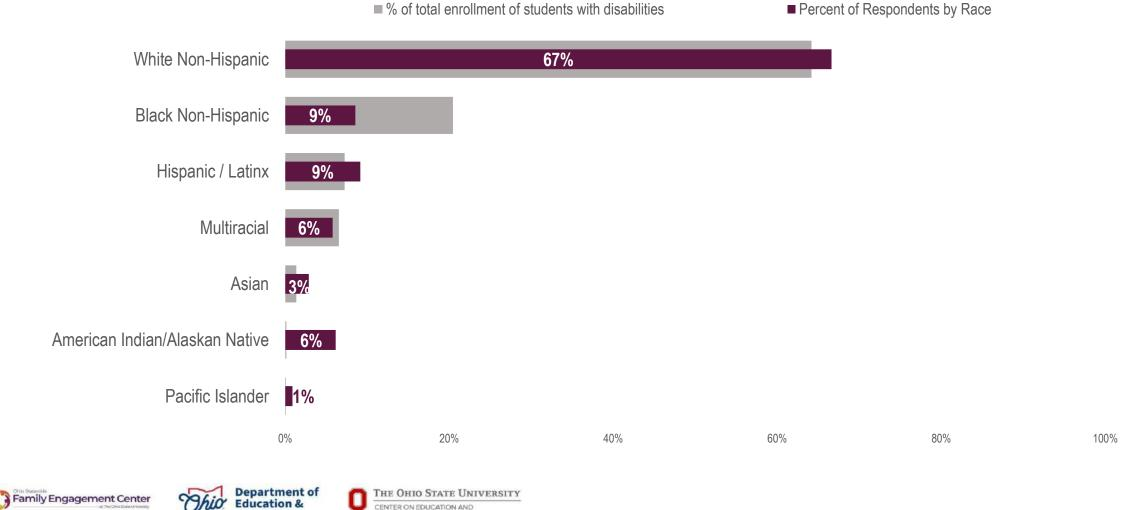
Age



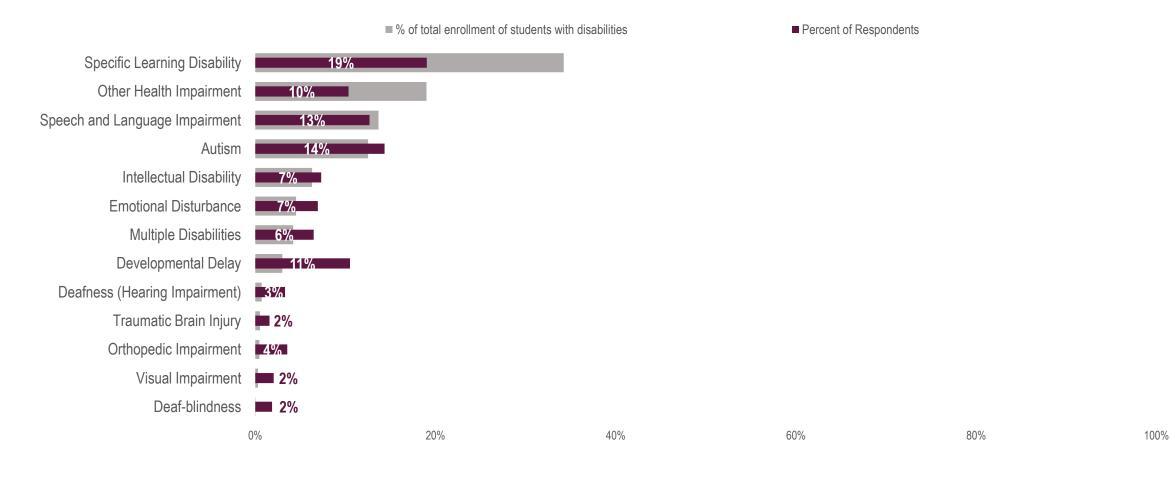
DEMOGRAPHICS: RACIAL CATEGORIES

Workforce

TRAINING FOR EMPLOYMENT



DEMOGRAPHICS: DISABILITY CATEGORIES







QUALITY INDICATOR

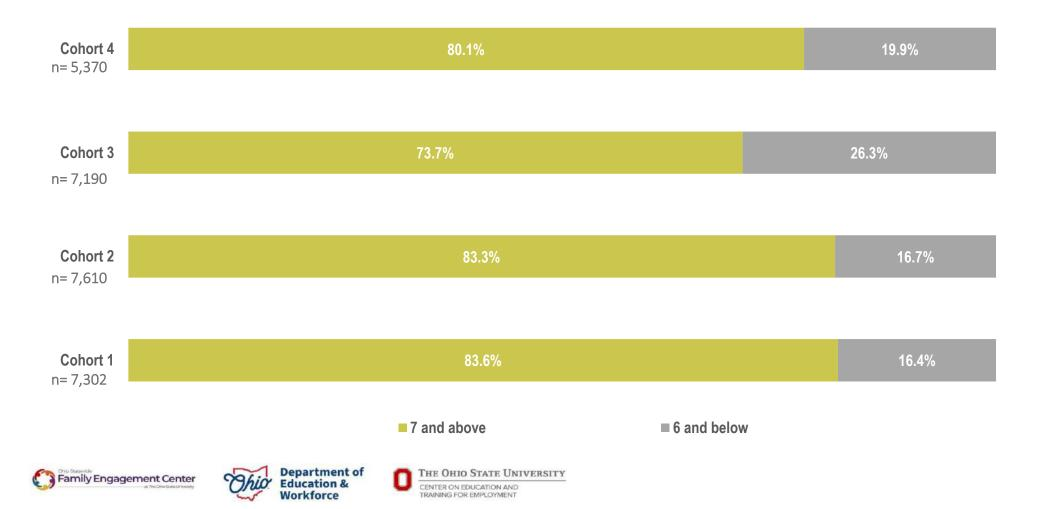
Cohort 4 Spring 2023







CENTER ON EDUCATION AND TRAINING FOR EMPLOYMENT Question: Taking all things into account, do you believe your child's school works with you to best meet your child's needs? Please respond on a scale of 1-10, 1 means "not at all" and 10 means "a great deal."



SELECTED REASONS FOR 6 AND BELOW RATING

Difficulty with communicating with school 397 personnel

IEP does not represent best approach to support 391 child

IEP not being followed 320

Special education process difficult and/or confusing 310

School officials do not appear to know enough 291 about unique needs

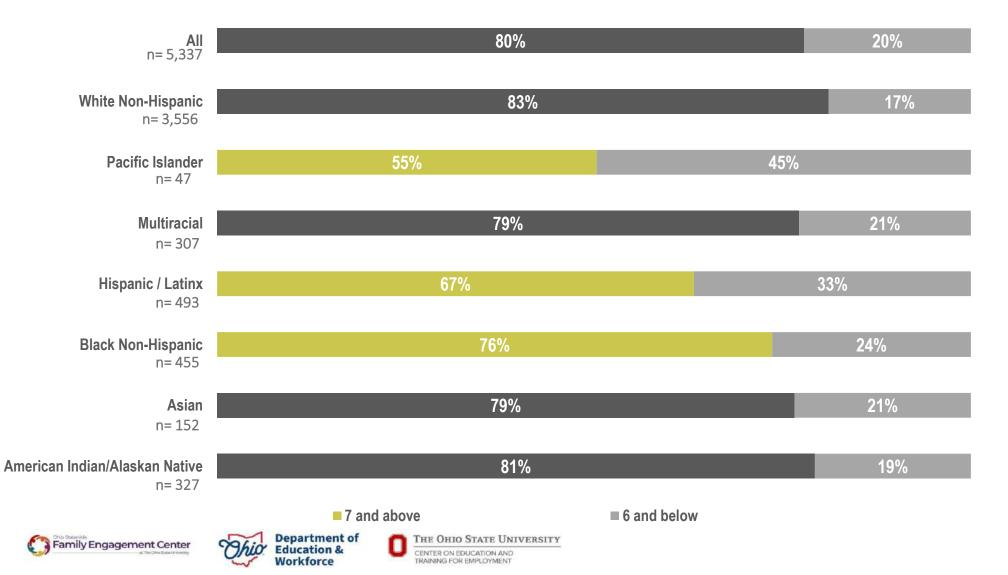
Do not feel supported by school 250

IEP too hard to understand

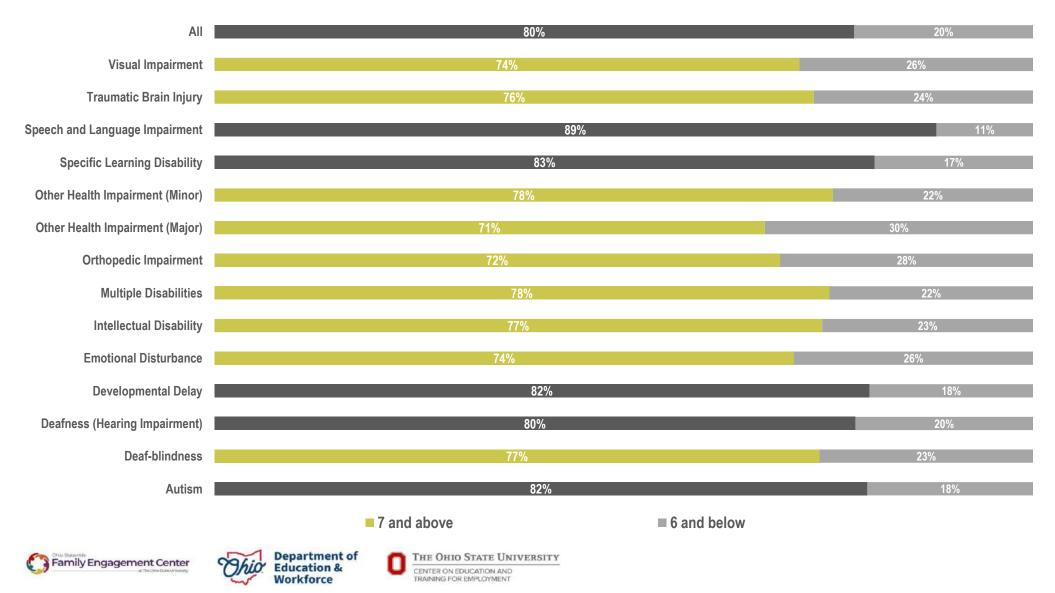


THE OHIO STATE UNIVERSITY CENTER ON EDUCATION AND TRAINING FOR EMPLOYMENT 215

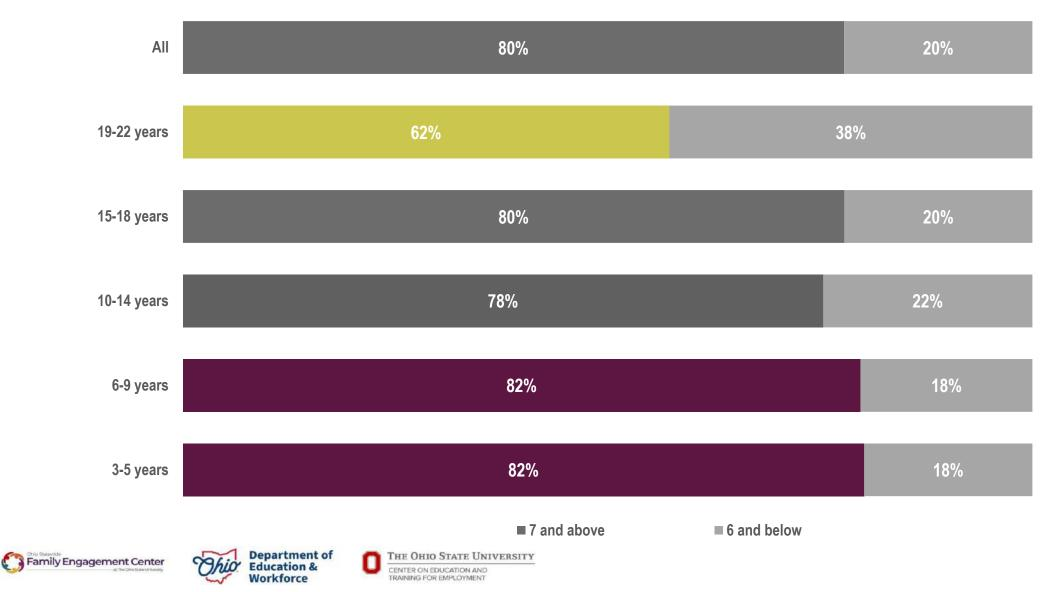
QUALITY INDICATOR BY RACIAL CATEGORIES



QUALITY INDICATOR BY DISABILITY CATEGORIES



QUALITY INDICATOR BY AGE CATEGORIES



COMMUNICATION

Cohort 4 Spring 2023

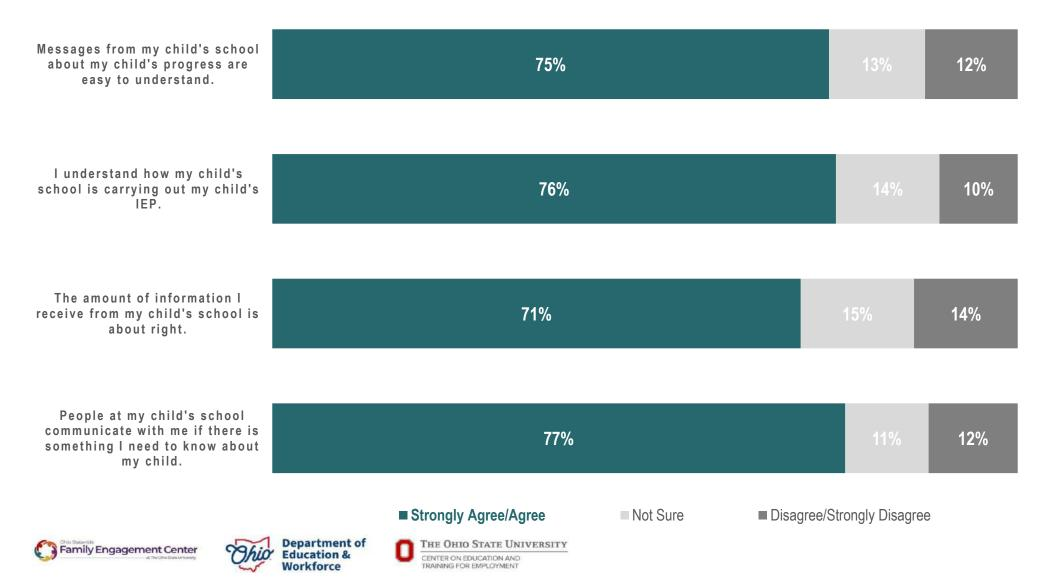






COMMUNICATION:

4 Questions rated from strongly agree/agree to disagree/strongly disagree



SCHOOL CLIMATE

Cohort 4 Spring 2023

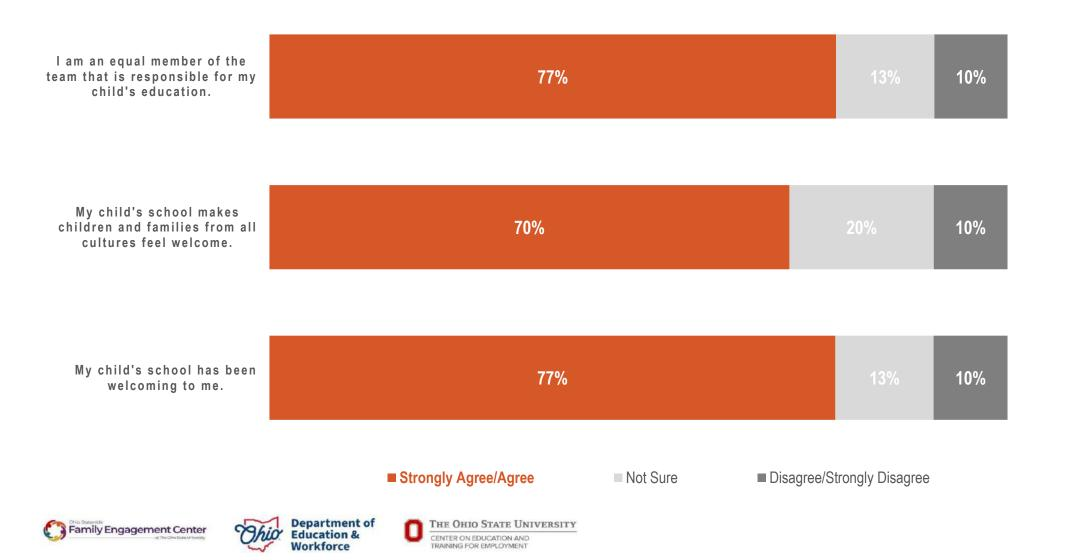






SCHOOL CLIMATE:

3 Questions rated from strongly agree/agree to disagree/strongly disagree



PARTNERING WITH SCHOOLS

Cohort 4 Spring 2023

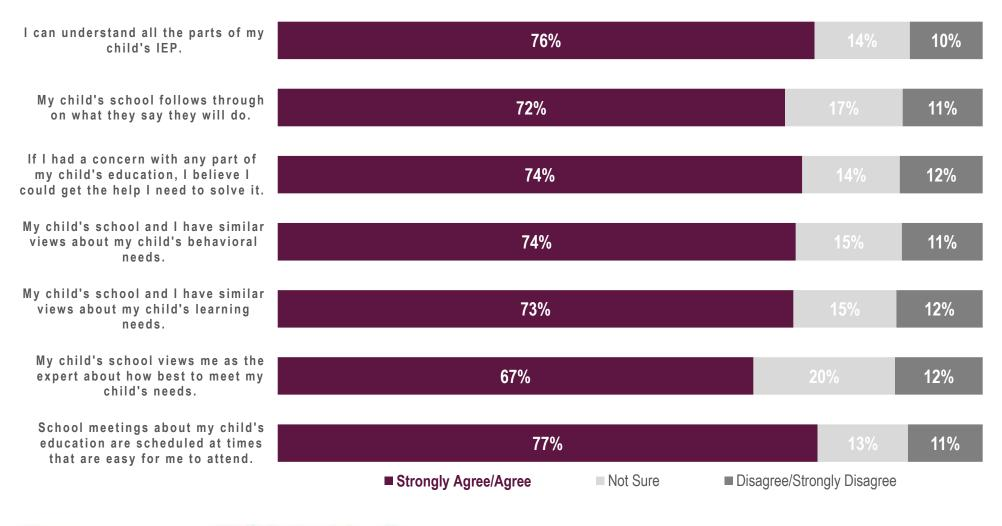






PARTNERING WITH SCHOOLS:

7 Questions rated from strongly agree/agree to disagree/strongly disagree







GRADUATION

Cohort 4 Spring 2023

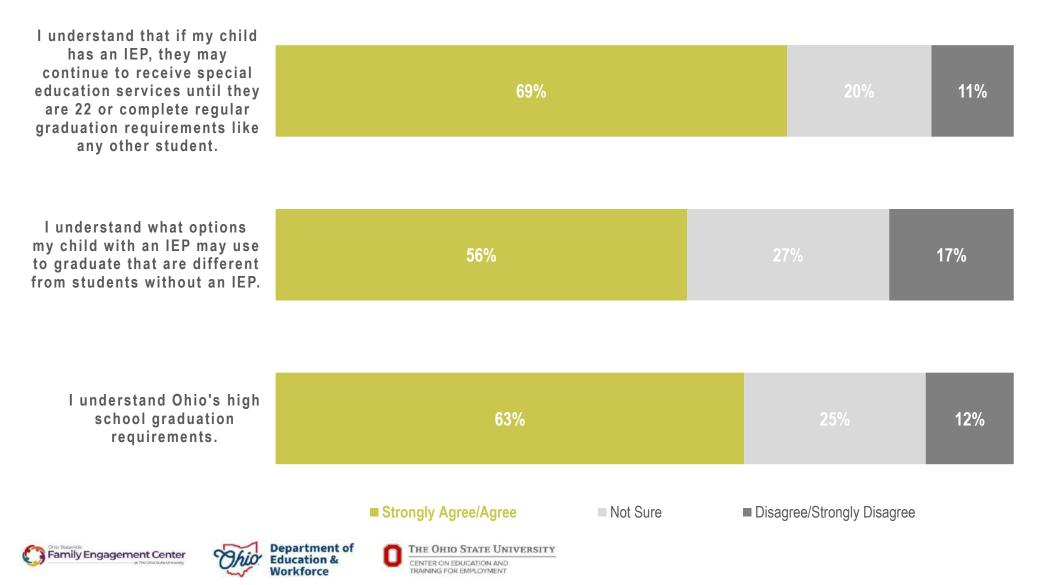






GRADUATION:

3 Questions rated from strongly agree/agree to disagree/strongly disagree



Ohio's Parent Mentor Project

PASSIONATE. CONNECTED. ACCESSIBLE.



Department of Education & Education & CENTER ON EDUCATION AND TRAINING FOR EMPLOYMENT

THANK YOU FOR YOUR PARTICIPATION

cete-parentmentor@osu.edu
parentmentor.osu.edu
ParentMentorsOh

Share your experience and learning today on social media using the hashtags #ParentMentorsRock #OPMConf2024